

N	_	Ref#		
26"frame of Cabinet with door	Hexagon bolt with flange screw (M6X25)	Description	PART LIST	1115
47308		Part#		Th
1 pc	8 pcs	QTY		MODULAR STORAGE SYSTEM

ω 4 το σ

26"Skirting board 52"SS work plate 26"Closet side board 26"Cabinet frame

47289 47383 47389 47280

2 pcs 1 pc 1 pc 1 pc

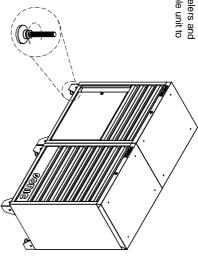


ASSEMBLY INSTRUCTIONS



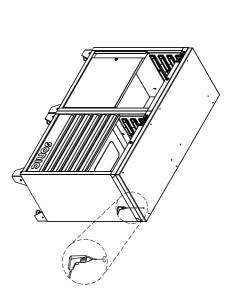
1.ADJUST LEVELER

Adjust the levelers and make the whole unit to stable state.



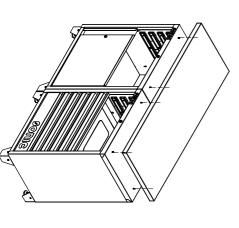
2.PRE-DRILL HOLES OF SS WORK PLATE

Pre-drill eight small holes under the SS work plate for easily installing.



3.INSTALL SS WORK PLATE

Position the SS work plate on the top of cabinets. Remove the top drawer of cabinet . Insert the Hexagon bolt with flange screw(M6X25) through the top of cabinet, and into the bottom of the SS worktop. Tighten securely. Reinstall the drawers.



4.INTALL SKIRTING BOARDS

Position the skirting boards on the legs of cabinets. Insert the truss head screw (M6X12, stainless) through the legs. Tighten securely. Repeat the steps for other skirting boards.

