



PART LIST

10 9 11	8 7	თთ	ω 4	N -	Ref#
34"Closet side board 34"Closet side board 34" Cabinet frame	HEX socket head cap screw (M8X20) 34"Skirting hoard	(IVI6X12,stainless) 34"Hanger board Pipe (60X30mm)	with door Pipe(30X30mm) Truss head screw	flange screw (M6X25) 34" frame of Cabinet	Description
47384 47389 47296	47303	47380 47283	47284	47379	Part#
1 pc	12 pcs	2 pcs 1 pc	2 pcs 16 pcs	1 pc	QTY





ASSEMBLY INSTRUCTIONS

2.INSTALL HANGER BOARD

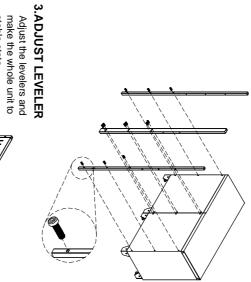
Simply position the hanger board over the holes and attach with the bolts provided.

Tighten truss head screws(M6X12, stainless)

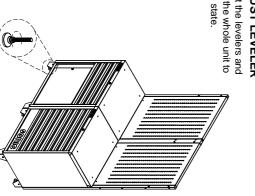
securely.

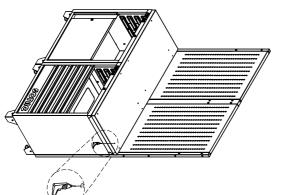
1.INSTALL PIPES

Simply position the pipes over the holes on the cabinets and attach with the bolts provided. Tighten HEX socket head cap screws(M8X20) securely.



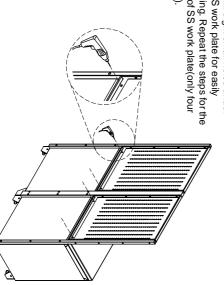
stable state. Adjust the levelers and make the whole unit to



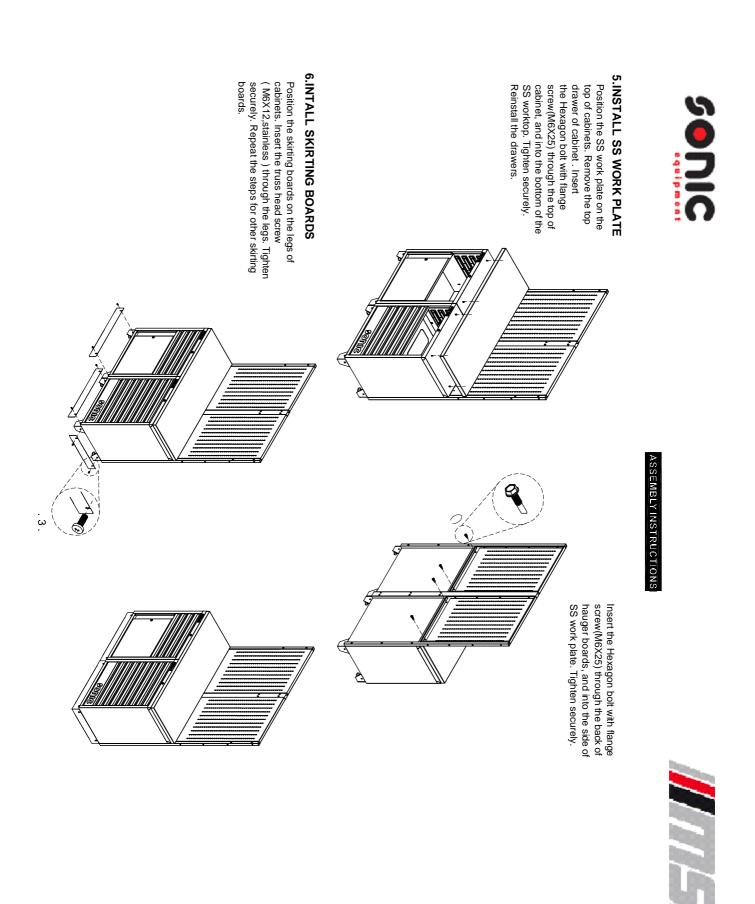


WORK PLATE **4.PRE-DRILL HOLES OF SS**

Pre-drill eight small holes under the SS work plate for easily holes). installing. Repeat the steps for the back of SS work plate(only four



. 2



STORAGE STORAGE